

#### BALANCE CHECK DCs

DC	Surface	DC
10	Uneven floor	10
15	Surface angled	+5*
20	Surface slippery	+5*
	10 15	10 Uneven floor 15 Surface angled

\*Cumulative; if both apply, use both.

#### BLUFF CHECK DCs

Example Circumstances	Sense Motive Modifier
The target wants to believe you.	-5
The bluff is believable and doesn't affect the t	arget much. +0
The bluff is a little hard to believe or puts the	target at some risk. +5
The bluff is hard to believe or entails a large r	isk for the target. +10
The bluff is way out there; it's almost too incr	edible to consider. +20

#### CLIMB CHECK DCs

	_		_	-
DC	Eventual	-I - \V/-II	or Sur	etro es e

- A slope too steep to walk up. A knotted rope with a wall to brace against
- 5 A rope with a wall to brace against, or a knotted rope, or a rope created by the rope trick spell.
- 10 A surface with ledges to hold on to and stand on, such as a very rough wall or a ship's rigging.
- 15 Any surface with adequate handholds and footholds (natural or artificial), such as a very rough natural rock surface or a tree. An unknotted rope.
- 20 An uneven surface with some narrow handholds and footholds, such as a typical wall in a dungeon or ruins.
- 25 A rough surface, such as a natural rock wall or a brick wall.
- 25 Overhang or ceiling with handholds but no footholds.
- A perfectly smooth, flat, vertical surface cannot be climbed.
- -10\* Climbing a chimney (artificial or natural) or other location where one can brace against two opposite walls (reduces DC by 10).
- -5\* Climbing a corner where you can brace against perpendicular walls (reduces DC by 5).
- +5\* Surface is slippery (increases DC by 5).

#### CONCENTRATION CHECK DCs

DC	Distraction
10 + damage dealt	Injury or failed saving throw during the
+ spell level	casting of a spell (for spells with a casting
	time of 1 full round or more) or injury by an
	attack of opportunity or readied attack
	made in response to the spell being cast (for
THE RESIDENCE OF THE PARTY OF T	spells with a casting time of 1 action).
10 + half of continuous	Suffering continuous damage (such as
damage last dealt	from Melf's acid arrow).
+ spell level	
10 + damage dealt	Damaged by spell.
+ spell level	
Distracting spell's	Distracted by nondamaging spell. (If the
save DC + spell level	spell allows no save, use the save DC it
	would have if it did allow a save.)
20 + spell level	Grappling or pinned. (Can only cast spells
	without somatic components and whose
material component	is in hand.)
10 + spell level	Vigorous motion (on a moving mount,
	bouncy wagon ride, small boat in rough
	water, belowdecks in a storm-tossed ship).
15 + spell level	Violent motion (galloping horse, very rough

storm-tossed ship). Affected by earthquake spell.

wagon ride, small boat in rapids, on deck of

#### CONCENTRATION CHECK DCs (CONT.)

DC	Distraction
5 + spell level	Weather is a high wind carrying blinding rain or sleet.
10 + spell level	Weather is wind-driven hail, dust, or debris.
Distracting spell's save DC + spell level	Weather caused by spell, such as storm of vengeance (same as distracted by nondamaging spell).
15 + spell level	Casting defensively (so as not to provoke attacks of opportunity).
15	Caster entangled by animate rope spell, command plants spell, control plants spell, entangle spell, snare spell, net, or tanglefoot bag.

#### DISABLE DEVICE CHECK DCs

Device	Time	DC*	Example
Simple	1 round	10	Jam a lock
Tricky	1d4 rounds	15	Sabotage a wagon wheel
Difficult	2d4 rounds	20	Disarm a trap, reset a trap
Wicked	2d4 rounds	25	Disarm a complex trap, cleverly
			sabotage a clockwork device

\*If the character attempts to leave behind no trace of the tampering, add 5 to the DC.

#### ESCAPE ARTIST CHECK DCs

Restraint	DC
Ropes	Binder's Use Rope check at +20
Net, animate rope spell, command plants spell, control plants spell, or entangle spell	20
Snare spell	23
Manacles	30
Tight space	30
Masterwork manacles	35
Grappler	Grappler's grapple check

## LISTEN CHECK DCs

DC	Sol	ınd	
ALC: UNKNOWN	-	CONTRACTOR AND ADDRESS.	11.

- 0 People talking
- 5 A person in medium armor walking at a slow pace (10 ft./ round) trying not to make noise.
- 10 An unarmored person walking at a slow pace (15 ft./round) trying not to make any noise
- 15 A 1st-level rogue using Move Silently within 10 ft. of the listener
- 25 A cat stalking
- 30 An owl gliding in for a kill
- +1 Per 10 ft. from the listener
- +5 Through a door
- +15 Through a stone wall

#### **OPEN LOCK CHECK DCs**

Lock	DC	Lock	DC	
Very simple lock	20	Good lock	30	
Average lock	25	Amazing lock	40	

# SEARCH CHECK DCs

Task	DC
Ransack a chest full of junk to find a certain item	10
Notice a typical secret door or a simple trap	20
Find a difficult nonmagical trap not of stone (rogue only)*	21+
Find a magic trap (rogue only)*	25+
spell level used to o	reate
Notice a well-hidden secret door	30
*Even dwarves who are not rogues can use Search to do this if the	ne

Even dwarves who are not rogues can use Search to do this if the trap is built into or out of stone.

20 + spell level

<sup>\*</sup>These modifiers are cumulative; use any that apply.

#### PH TABLE 8-1: FUNDAMENTAL ACTIONS IN COMBAT

Action	Move	Opportunity®
Attack Actions		
Attack (melee)	Yes	No
Attack (ranged)	Yes	Yes
Attack (unarmed)	Yes	Maybe
Charge	x2 (special)†	No
Full attack	5-ft. step	No
Magic Actions Cast a spell		
1-action spell	Yes	Yes
Full-round spell	5-ft. step	Yes
Concentrate to maintain	Yes	No
Activate magic item Use special ability	Yes	Maybe
Use spell-like ability	Usually**	Yes
Use supernatural ability	Usually**	No
Use extraordinary ability††	Usually**	No

# Movement-Only Actions

Double move	×2	Maybe
Run	×4	Yes

Miscellaneous Actions	Maybe	Maybe
	District to the property of the second second second	A STATE OF THE PARTY OF THE PAR

- ×2:You can move twice your normal speed.
- x4:You can move quadruple your normal speed.
- \* Regardless of the action, if you move within or out of a threatened area, you usually provoke an attack of opportunity. This column indicates whether the action itself, not moving, provokes an attack of opportunity.
- \*\*You can move unless the action is defined as a full-round action, in which case your normally get a 5-foot step.
- †You can move up to twice your normal speed, but only before the attack, not after. You must move at least 10 feet, and the entire move must be in a straight line.
- ††Most extraordinary abilities aren't actions. This applies to those that are.

# PH TABLE 8-8: ATTACK ROLL MODIFIERS

IT TABLE 0-0. ATTACK ROLL MODE	TERS	
Circumstance	Melee	Ranged
Attacker flanking defender*	+2	
Attacker on higher ground	+1	+0
Attacker prone	-4	**
Attacker invisible	+2†	+2†
Defender sitting or kneeling	+2	-2
Defender prone	+4	-4
Defender stunned, cowering, or off balan	ce +2†	+2†
Defender climbing (cannot use shield)	+2†	+2†
Defender surprised or flat-footed	+0†	+0†
Defender running	+0†	-2†
Defender grappling (attacker not)	+0†	+0††
Defender pinned	+4†	-4†
Defender has cover	———See Co	ver
Defender concealed or invisible	See Conce	alment
Defender helpless	- See Helpless	Defenders -
(such as paralyzed, sleeping, or bo	und)	

- \* You flank a defender when you have an ally on the opposite side of the defender threatening him. Rogues can sneak attack defenders that they flank.
- \*\* Most ranged weapons can't be used while the attacker is prone, but you can use a crossbow while prone.
- †The defender loses any Dexterity bonus to AC.
- ††Roll randomly to see which grappling combatant you strike. That defender loses any Dexterity bonus to AC.

#### PH TABLE 8-3: PARTIAL ACTIONS

Partial Actions	Move	Attack of Opportunity
Attack Partial Actions		
Attack (melee)	5-ft. step	No
Attack (ranged)	5-ft. step	Yes
Attack (unarmed)	5-ft. step	Maybe
Partial charge	Yes (special)†	No
Magic Partial Actions		
Cast a spell‡	5-ft. step	Yes
Activate magic item	5-ft. step	Maybe
Use special ability:	5-ft. step	Maybe
Concentrate to maintain a spell	5-ft. step	No
Dismiss a spell	5-ft. step	No
Movement-Only Partial Actions		
Single move	Yes	No
Partial run	×2	Yes
Miscellaneous Partial Actions**	5-ft. step	Maybe
Special Partial Action		
Start full-round action	No	Maybe

- \* Regardless of the action, if you move within or out of a threatened area, you usually provoke an attack of opportunity. This column indicates whether the action itself (not the moving) provokes an attack of opportunity.
- †You must move in a straight line before attacking and must move at least 10 feet.
- Unless doing so is a full-round action, in which case you could start a full-round action and then finish it the next round with a cast a spell action. Spells that take longer than 1 full round to cast take twice as long to cast.
- \*\*Those actions on Table 8-4: Miscellaneous Actions defined as standard or move-equivalent actions. Most allow a 5-foot step, though actions that are variant charge actions follow the move for partial charge.

# PH TABLE 8-9: COVER

Degree of Cover	Example		Cover Reflex Save Bonus
One-quarter	A human standing behind a 3-ft. high wall	+2	+1
One-half	Fighting from around a corr or a tree; standing at an open window; behind a creature of same size	ner +4	+2
Three-quarters	Peering around a corner or	a tree +7	+3
Nine-tenths	Standing at an arrow slit; behind a door that's slightly ajar	+10	+4*
Total	On the other side of a solid	wall —	
*Half damage if	save is failed; no damage if	successful.	

#### PH TABLE 8-10: CONCEALMENT

Example	Miss Chance
Light fog; moderate darkness; light foliage	10%
Blur spell; dense fog at 5 ft. (such as obscuring mist)	20%
Dense foliage	30%
Near total darkness	40%
Invisibility; attacker blind; total darkness;	50% and must guess target's location
	Light fog; moderate darkness; light foliage Blur spell; dense fog at 5 ft. (such as obscuring mist) Dense foliage Near total darkness Invisibility; attacker blind;

#### PH TABLE 8-4: MISCELLANEOUS ACTIONS

	Attack of
No Action	Opportunity®
Delay	No
Free Actions	
Cast a quickened spell	No
or feather fall spell	
Cease concentration on a spel	l No
Prepare spell components	No
to cast a spell**	
Direct Bigby's clenched fist spe	ll, No
rainbow pattern spell,	
or shield spell	
Attack with eyebite spell	No
Change form (shapechange)	No
Dismiss tree shape spell	No
Drop an item	No
Drop to the floor	No
Speak	No
Make Spellcraft check	No
on counterspell attempt	

Move-	Equiva	ent /	Actions	

Climb (one-quarter your speed)	No
Draw a weapon†	No
Sheathe a weapon	Yes
Ready a shield†	No
Loose a shield†	No
Open a door	No
Pick up an item	Yes
Retrieve a stored item	Yes
Move a heavy object	Yes
Stand up from prone	No
Load a hand crossbow	Yes
Load a light crossbow	Yes
Control a frightened mount	Yes
Mount a horse or dismount	No
Direct the movement of a	No
flaming sphere spell or	
the recipient of a levitate spell	

Standard Actions	Attack of Opportunity*
Ready (triggers a partial action)	No
Concentrate to maintain or	No
redirect a spell	
Dismiss a spell	No
Aid another	No
Bull rush (charge)	No
Bull rush (attack)	No
Change form (shapeshifter)	No
Use touch spell on self	No
Escape a grapple	No
Evoke sunbeam spell	No
Feint	No
Issue command to animated ro	pe No
Overrun (charge)	No
Heal a dying friend	Yes
Light a torch with	Yes
a tindertwig	
Use a skill that takes 1 action	Usually
Rebuke undead (use special ab	ility) No
Turn undead (use special ability	() No
Strike a weapon (attack)	Yes
Strike an object (attack)	Maybe††
Total defense	No

Full-Round Actions	
Climb (one-half your speed)	No
Use a skill that takes 1 round	Usually
Coup de grace	Yes
Light a torch	Yes
Change form (polymorph self)	Yes
Extinguish flames	No
Load a heavy crossbow	Yes
Load a repeating crossbow	Yes
Lock or unlock weapon	Yes
in locked gauntlet	
Prepare to throw oil	Yes
Throw a two-handed weapon	Yes
with one hand	
Transport (tree stride spell)	No

Full-Round Actions (cont.)	Attack of Opportunity*
Use touch spell on up to six friends	Yes
Refocus (no move)	No
Escape from a net, entangle spell,	Yes
Otiluke's freezing sphere, etc.	

	Attack of
Action Type Varies	Opportunity*
Disarm‡	Yes
Grapple#	Yes
Trip an opponent‡	No
Use feat‡‡	Varies

\*Regardless of the action, if you move within or out of a threatened area, you usually provoke an attack of opportunity. This column indicates whether the action itself (not the moving) provokes an attack of opportunity.

\*\* Unless the component is an extremely large or awkward item (DM's call).

†If you have a base attack bonus of +1 or higher, you can combine one of these actions with a regular move. If you have the Two-Weapon Fighting feat, you can draw two light or one-handed weapons in the time it would normally take you to draw one.

††If the object is being held, carried, or worn by a creature, yes. If not, no.

†These attack forms substitute for a melee attack, not an action. As melee attacks, they can be used once in an attack or charge action, one or more times in a full attack action, or even as an attack of opportunity.

##The description of a feat defines its effect.

# PH TABLE 8-7: CREATURE SIZE AND SCALE

Creature	Example	Natural	
Size	Creature	Reach	Face (W × L)
Fine	Fly	0	1/2 ft. × 1/2 ft.
Diminutive	Toad	0	1 ft. × 1 ft.
Tiny	Cat	0	2-1/2 ft. × 2-1/2 ft.
Small	Halfling	5 ft.	5 ft. × 5 ft.
Medium-size	Human	5 ft.	5 ft. × 5 ft.
Large (tall)*	Hill giant	10 ft.	5 ft. × 5 ft.
Large (long)*	Horse	5 ft.	5 ft. × 10 ft.
Huge (tall)*	Cloud giant	15 ft.	10 ft. × 10 ft.
Huge (long)*	Bulette	10 ft.	10 ft. × 20 ft.
	Retriever	10 ft.	15 ft. × 15 ft.
Gargantuan (tall)*	50-ft. animated statue	20 ft.	20 ft. × 20 ft.
Gargantuan (long)*	Kraken	10 ft.	20 ft. × 40 ft.
	Purple worm	15 ft.	30 ft. × 30 ft.
	(coiled)		
Colossal (tall)*	The tarrasque	25 ft.	40 ft. × 40 ft.
Colossal (long)*	Great red wyrm	15 ft.	40 ft. × 80 ft.

<sup>\*</sup>Tall creatures are upright. Long creatures are primarily horizontal. Big, long creatures may be in any of several shapes. See the Monster Manual for details.

# PH TABLE 8-16: TURNING UNDEAD

Turning	Max HD of	Turning	Max HD of
Check Result	Undead Affected	Check Result	Undead Affected
Up to 0	Cleric's level - 4	13-15	Cleric's level + 1
1-3	Cleric's level - 3	16-18	Cleric's level + 2
4-6	Cleric's level - 2	19-21	Cleric's level + 3
7-9	Cleric's level - 1	22+	Cleric's level + 4
10-12	Cleric's level		

# ACCESS TO SPELLS (BY CLASS LEVEL)

pell C	lr, Drd, Wiz	Sor	Brd	Pal, Rgr	Adp
evel Le	evel	Level	Level*	Level*	Level®
	1	1	1	-	1
	1	1	2	4	1
	3	4	4	8	4
	5	6	7	11	8
	7	8	10	14	12
	9	10	13	_	16
- 1	1	12	16	-	
1	3	14	_	_	_
1	5	16	_		
1	7	18	_	_	_
	1 1 1		Level   Level	Level   Level   Level	Level   Leve

\*Provided character has bonus spells.

# PH TABLE 8-11: SIZE AND AC OF OBJECTS

Size (Example) AC Mo	difier	Size (Example)	AC Modifier
Colossal (broad side	-8	Medium-size (barrel	+0
of a barn)		Small (chair)	+1
Gigantic (narrow side	-4	Tiny (tome)	+2
of a barn)		Diminutive (scroll)	+4
Huge (wagon)	-2	Fine (potion in a vial)	+8
Large (big door)	-1		

# PH TABLE 8-12: SUBSTANCE HARDNESS AND HIT POINTS

Substance	Hardness	Hit Points
Paper	0	2/inch of thickness
Rope	0	2/inch of thickness
Glass	1	1/inch of thickness
Ice	0	3/inch of thickness
Wood	5	10/inch of thickness
Stone	8	15/inch of thickness
Iron	10	30/inch of thickness
Mithral	15	30/inch of thickness
Adamantite	20	40/inch of thickness

#### PH Table 8–13: Common Weapon and Shield Hardness and Hit Points

Weapon	Example	Hardness	HP
Tiny blade	Dagger	10	1
Small blade	Short sword	10	2
Medium-size blade	Longsword	10	5
Large blade	Greatsword	10	10
Small metal-hafted weapon	Light mace	10	10
Medium-size metal-hafted weapon	Heavy mace	10	25
Small hafted weapon	Handaxe	5	2
Medium-size hafted weapon	Battleaxe	5	5
Large hafted weapon	Greataxe	5	10
Huge club	Ogre's club	5	60
Buckler	_	10	5
Small wooden shield	_	5	10
Large wooden shield		5	15
Small steel shield		10	10
Large steel shield	_	10	20
Tower shield	_	5	20

# PH TABLE 8-14: DCs to Break or Burst Items

Strength Check to:	DC	Strength Check to:	DC
Break down simple door	13	Bend iron bars	24
Break down good door	18	Break down barred door	25
Break down strong door	23	Burst chain bonds	26
Burst rope bonds	23	Break down iron door	28

# PH TABLE 8-15: OBJECT HARDNESS AND HIT POINTS

Object	Hardness	Hit Points	Break DC
Rope (1 inch diam.)	0	2	23
Simple wooden door	5	10	13
Spear	5	2	14
Small chest	5	1	17
Good wooden door	5	15	18
Treasure chest	5	15	23
Strong wooden door	5	20	23
Masonry wall (1 ft. thick	8	90	35
Hewn stone (3 ft. thick)	8	540	50
Chain	10	5	26
Manacles	10	10	26
Masterwork manacles	10	10	28
Iron door (2 in. thick)	10	60	28

# PH TABLE 4-3: EXAMPLE OPPOSED CHECKS

Task	Skill (Key Ability)	Opposing Skill (Key Ability)
Sneak up behind someone	Move Silently (Dex)	Listen (Wis)
Con someone	Bluff (Cha)	Sense Motive (Wis)
Hide from someone	Hide (Dex)	Spot (Wis)
Tie a prisoner securely	Use Rope (Dex)	Escape Artist (Dex)
Win a horserace	Ride (Dex)	Ride (Dex)
Pass as someone else	Disguise (Cha)	Spot (Wis)
Steal a coin pouch	Pick Pockets (Dex)	Spot (Wis)
Create a false map	Forgery (Int)	Forgery (Int)

# PH TABLE 4-5: EXAMPLE DOOR DCs

DC	Door
10 or lower	A door just about anyone can bash open.
11 to 15	A door that a strong person could bash with one try and an average person might bash with one try.
13	Typical DC for a simple wooden door.
16 to 20	A door that almost anyone could bash, given time.
18	Typical DC for a good wooden door.
21 to 25	A door that only a strong or very strong person has a hope of bashing, and probably not on the first try.
23	Typical DC for a strong wooden door.
25	Typical DC for an iron-barred wooden door.
26 or higher	A door that only an exceptionally strong person has a hope of bashing.
28	Typical DC for an iron door.
+5*	Hold portal (increases DC by 5).
+10*	Arcane lock (increases DC by 10).
#Not cumulat	tives if both apply use the larger number

\*Not cumulative; if both apply, use the larger number.

# SKILLS THAT CAN BE USED UNTRAINED

Skill	Ability	Skill	Ability
Appraise	Int	Intimidate	Cha
Balance	Dex*	Jump	Str*
Bluff	Cha	Listen	Wis
Climb	Str*	Move Silently	Dex*
Concentration	Con	Perform	Cha
Craft	Int	Ride	Dex
Diplomacy	Cha	Scry	Int
Disguise	Cha	Search	Int
Escape Artist	Dex*	Sense Motive	Wis
Forgery	Int	Spot	Wis
Gather Information	Cha	Swim	Str
Heal	Wis	Use Rope	Dex
Hide	Dex*	Wilderness Lore	Wis
		in the second se	

\*The PC's armor check penalty, if any, also applies.

# PH TABLE 9-7: LIGHT SOURCES

Object	Light	Duration
Candle	5 ft.	1 hr.
Lamp, common	15 ft.	6 hr./pint
Lantern, bullseye	60-ft. cone≠	6 hr./pint
Lantern, hooded	30 ft.	6 hr./pint
Sunrod	30 ft.	6 hr.
Torch	20 ft.	1 hr.

Spell	Light	Duration
Continual flame	20 ft.	Permanent
Dancing lights (torches)	20 ft. (each)	1 min.
Daylight	60 ft.	30 min.
Light	20 ft.	10 min.

\*A cone 60 feet long and 20 feet wide at the far end.

# COMBAT PLANNER

PC Names	Speed	AC		Me	tack Bont elee / Ran	ged	Special V Dark / Lo			Throw I		HP
					/		Dark / Lo	w-light	F:/	R:/	W:	
					/_		Dark / Lo	w-light	F:/	'R:/	W:	
				_	/_		Dark / Lo	w-light	F:/	R:/	W:	
					/		Dark / Lo	w-light	F: /	R:/	W:	
					/		Dark / Lo	w-light	F:/	R:/	W:	
Enemy Names	Speed	AC		Me	tack Bonu elee / Ran	ged	Special V			Throw I		HP
					/		Dark / Lo			R:/		
					/_				F:/			
					/				F:/			
					/		-		F:/			
					/				F:/			
					/_				F:/			
Combat Round	Matrix							,			. 1	1 1 21
Combat Round This table is insp an 'x" in the app and so on.	pired by th	ne DMG, p olumn afte	oage 17, un er each on	nder "Hand e acts in a	ly DM Scr round. Thi	atch Pape is chart al	r Tricks." Li so helps yo	st the co. u track w	mbatants, hen spell:	in initiat s cast by t	ive order, he comba	below. Place stants expire,
This table is insp an [x" in the app	pired by th	ne DMG, p olumn afte	er each on	der "Hand e acts in a	ly DM Scr round. Thi	is chart al	r Tricks." Li so helps yo	st the co. u track w	mbatants, hen spell:	in initiat s cast by t	ive order, he comba	below. Place stants expire,
This table is instant an 'x" in the appand so on.	pired by the propriate co	olumn afte	er each on	e acts in a	round. Thi	is chart al	r Tricks." Li so helps yo	u track w	hen spell	s cast by t	he comba	below. Place stants expire,
This table is inspan 'x" in the appand so on.	pired by the propriate co	olumn afte	er each on	e acts in a	round. Thi	is chart al	r Tricks." Li	st the co. u track w	mbatants, hen spell	in initiat s cast by t	he comba	below. Place stants expire,
This table is instant an 'x" in the appand so on.	pired by the propriate co	olumn afte	er each on	e acts in a	round. Thi	is chart al	r Tricks." Li	u track w	hen spell	s cast by t	he comba	below. Place stants expire,
This table is instant an 'x" in the appand so on.	pired by the propriate co	olumn afte	er each on	e acts in a	round. Thi	is chart al	r Tricks." Li	u track w	hen spell	s cast by t	he comba	below. Place stants expire,
This table is instant an 'x" in the appand so on.	pired by the propriate co	olumn afte	er each on	e acts in a	round. Thi	is chart al	r Tricks." Li	u track w	hen spell	s cast by t	he comba	below. Place stants expire,
This table is instant an 'x" in the appand so on.	pired by the propriate co	olumn afte	er each on	e acts in a	round. Thi	is chart al	t Tricks." Li	u track w	hen spell	s cast by t	he comba	atants expire,
This table is instant and so on.	pired by the propriate co	olumn afte	er each on	e acts in a	round. Thi	is chart al	r Tricks." Li	u track w	hen spell	s cast by t	he comba	atants expire,
This table is instant and so on.	pired by the propriate co	olumn afte	er each on	e acts in a	round. Thi	is chart al	r Tricks." Li	u track w	hen spell	s cast by t	he comba	atants expire,
This table is instant and so on.	pired by the propriate co	olumn afte	er each on	e acts in a	round. Thi	is chart al	r Tricks." Li	u track w	hen spell	s cast by t	he comba	atants expire,
This table is instant and so on.	pired by the propriate co	olumn afte	er each on	e acts in a	round. Thi	is chart al	r Tricks." Li	u track w	hen spell	s cast by t	he comba	atants expire,
This table is instant and so on.	pired by the propriate co	olumn afte	er each on	e acts in a	round. Thi	is chart al	r Tricks." Li	u track w	hen spell	s cast by t	he comba	atants expire,
This table is instant and so on.	pired by the propriate co	olumn afte	er each on	e acts in a	round. Thi	is chart al	so helps yo	u track w	hen spell	s cast by t	he comba	atants expire,
This table is instant and so on.	pired by the propriate co	olumn afte	er each on	e acts in a	round. Thi	is chart al	r Tricks." Li	u track w	hen spell	s cast by t	he comba	atants expire,
This table is instant and so on.	pired by the propriate co	olumn afte	er each on	e acts in a	round. Thi	is chart al	so helps yo	u track w	hen spell	s cast by t	he comba	atants expire,
This table is instant and so on.	pired by the propriate co	olumn afte	er each on	e acts in a	round. Thi	is chart al	so helps yo	u track w	hen spell	s cast by t	he comba	atants expire,
This table is instant and so on.	pired by the propriate co	olumn afte	er each on	e acts in a	round. Thi	is chart al	so helps yo	u track w	hen spell	s cast by t	he comba	atants expire,
This table is instant and so on.	pired by the propriate co	olumn afte	er each on	e acts in a	round. Thi	is chart al	so helps yo	u track w	hen spell	s cast by t	he comba	atants expire,
This table is instant and so on.	pired by the propriate co	olumn afte	er each on	e acts in a	round. Thi	is chart al	so helps yo	u track w	hen spell	s cast by t	he comba	atants expire,

# **GENERATING TOWNS**

When the PCs come into a town and you need to generate facts about that town quickly, you can use the following material.

#### DMG TABLE 4-40: RANDOM TOWN GENERATION

d%	Town Size	Population	GP limit
01-10	Thorp	20-80	40 gp
11-30	Hamlet	81-400	100 gp
31-50	Village	401-900	200 gp
51-70	Small town	901-2,000	800 gp
71-85	Large town	2,001-5,000	3,000 gp
86-95	Small city	5,001-12,000	15,000 gp
96-99	Large city	12,001-25,000	40,000 gp
100	Metropolis	25,001+	100,000 gp

# COMMUNITY WEALTH AND POPULATION

Every community has a gold piece limit based on its size and population. The gold piece limit is an indicator of the most expensive item available in that community. Nothing that costs more than a community's gp limit is available for purchase there.

# POWER CENTER FOR THE COMMUNITY

Sometimes all the DM needs to know about a community is who holds the real power. If this is the case, use Table 4–41: Power Centers, modified by the size of the community as follows:

#### DMG TABLE 4-41: POWER CENTERS

1d20	Power Center Type
13 or less	Conventional*
14-18	Nonstandard
19+	Magical

\*5% of these have a monstrous power center in addition to the conventional.

Community Size	Modifier to d20 roll
Thorp	-1
Hamlet	0
Village	+1
Small town	+2
Large town	+3
Small city	+4 (roll twice)
Large city	+5 (roll three times)
Metropolis	+6 (roll four times)

Conventional: The community has a traditional form of government—a mayor, a town council, a noble ruling over the surrounding area under a greater liege, a noble ruling the community as a city-state. Choose whichever seems most appropriate to the area.

Nonstandard: While the community may have a mayor or town council, the real power lies in other hands. It may center on a guild—a formal organization of merchants, craftsmen, professionals, thieves, assassins, or warriors who collectively wield great influence. Wealthy aristocracy, in the form of one or more rich individuals with no political office, may exert influence through their wealth. Prestigious aristocracy, like a group of accomplished adventurers, may exert influence through their reputation and experience. Wise elders may exert influence through those who respect their age, reputation, and perceived wisdom.

Magical: From a powerful temple full of priests to a single sorcerer cloistered in a tower, a cleric or wizard might be the actual, official ruler of the town, or she may just be someone with a great deal of influence.

Monstrous: Consider the impact on a community of a dragon who occasionally makes nonrefusable demands and must be consulted in major decisions, or a nearby ogre tribe that must be paid a monthly tribute, or a secret mind flayer controlling the minds of many of the townsfolk. A monstrous power center represents any influence beyond just a simple nearby danger held by a monstrous being or beings not native to the community.

#### DMG TABLE 4-42: POWER CENTER ALIGNMENT

d%	Alignment
01-35	Lawful good
36-39	Neutral good
40-41	Chaotic good
42-61	Lawful neutral
62-63	True neutral
64	Chaotic neutral
65-90	Lawful evil
91-98	Neutral evil
99-100	Chaotic evil

# Alignment of the Power Centers

The alignment of the ruler or rulers of a community need not conform to that of all or even the majority of the residents, although this is usually be the case. In any case, the alignment of the power center strongly shapes the residents' daily lives. Due to their generally organized and organizing nature, most power centers are lawful.

Lawful Good: Communities with a lawful good power center usually have a codified set of laws, and most people willingly obey them.

Neutral Good: Communities with a neutral good power center rarely feel it influencing them other than to help them when they are in need.

Chaotic Good: These power centers influence the community by helping the needy and opposing restrictions on freedom.

Lawful Neutral: Communities with a lawful neutral power center have a codified set of laws followed to the letter. They usually insist that visitors obey all local rules and regulations.

True Neutral: These power centers rarely influence the community, preferring to pursue their own private goals.

Chaotic Neutral: These unpredictable power centers influence the community in different ways at different times.

Lawful Evil: Communities with a lawful evil power center usually have a codified set of laws, which most people obey out of fear of harsh punishment.

Neutral Evil: Communities with a neutral evil power center are usually oppressed and subjugated, facing a dire future.

Chaotic Evil: Communities with a chaotic evil power center live in abject fear for the unpredictable and horrific situations placed upon them.

# COMMUNITY AUTHORITIES

It's often important to know who makes up the community's authority structure. This is not necessarily who's in charge but instead who keeps order and enforces the authority that exists.

#### Constable/Captain of the Guard/Sheriff

This position generally devolved upon the highest-level warrior in a community or one of the highest-level fighters:

d%	Rank
01-60	Highest-level warrior
61-80	2nd highest-level fighte
81-100	Highest-level fighter

Use Table 4–43: Highest-Level Locals (PC Classes) or Table 4–44: Highest-Level Locals (NPC Classes), modified by Table 4–45: Community Modifiers, to determine his or her actual level.

#### Guards/Soldiers

For every one hundred people in the community (round down), there is one full-time guard or soldier. In addition, for every twenty people in the community, an able-bodied member of the local militia or a conscript soldier can be brought into service within just a few hours.

# NPCS IN THE COMMUNITY

For detailed city play, knowing exactly who lives in the community becomes important. The following guidelines allow the DM to determine the levels of the most powerful locals and then extrapolate the rest of the classed characters living there from that.

Highest-Level NPC in the Community for Each Class
Use the following charts to determine the highest level character in a given class for a given community. Roll the dice indicated for the class (Table 4–43, Table 4–44) and apply the modifier based on the size of the community (Table 4–45).

A result of zero or less for character level means that no characters of that type can be found in the community. The maximum level for any class is 20th.

# DMG TABLE 4-43: HIGHEST-LEVEL LOCALS (PC CLASSES)

PC Classes	Character Level
Barbarian	1d4 + community modifier*
Bard	1d6 + community modifier
Cleric	1d6 + community modifier
Druid	1d6 + community modifier
Fighter	1d8 + community modifier
Monk	1d4 + community modifier*
Paladin	1d3 + community modifier
Ranger	1d3 + community modifier
Rogue	1d8 + community modifier
Sorcerer	1d4 + community modifier
Wizard	1d4 + community modifier

<sup>\*</sup>In areas where these classes are more common, increase the chance to 1d8 + modifier.

# DMG TABLE 4-44: HIGHEST-LEVEL LOCALS (NPC CLASSES)

#### NPC Classes Character Level

Adept	1d6 + community modifier
Commoner	4d4 + community modifier
Expert	3d4 + community modifier
Noble	1d4 + community modifier
Warrior	2d4 + community modifier

# DMG Table 4-45: Community Modifiers

Community Size	Community Modifier	
Thorp	<b>−3</b> *	
Hamlet	-2*	
Village	-1	
Small town	0	
Large town	+3	
Small city	+6 (roll twice)**	
Large city	+9 (roll three times)***	
Metropolis	+12 (roll four times) **	
de A. Allen	the roll to the	

<sup>\*</sup>A thorp or hamlet has a 5% chance to add +10 to the modifier of a ranger or druid level.

#### Total Characters of Each Class

Use the following method for determining the levels of all the characters in a community of any given class.

For PC classes, if the highest level character indicated in the method is 2nd level or above, assume that there are twice the number of characters half that level. If those characters are above 1st-level, assume that for each such character, there are two of half that level. Continue until the number of 1st-level characters is generated. For example, if the highest-level fighter is 5th level, then there are also two 3rd-level fighters and four 1st-level fighters.

Using these guidelines and Tables 4-43: Highest-Level Locals (PC Classes), 4-44: Highest-Level Locals (NPC Classes), and 4-45: Community Modifiers, we can see that the character class breakdown for the population of a typical hamlet of 200 people looks like this:

- One 1st-level aristocrat (mayor)
- · One 3rd-level warrior (constable)
- Nine 1st-level warriors (two guards and seven militia members)
- One 3rd-level expert smith (militia member)
- · Seven 1st-level expert crafters and professionals of various sorts
- One 1st-level adept
- One 3rd-level commoner barkeep (militia member)
- One hundred sixty-six 1st-level commoners (one is a militia member)
- · One 3rd-level fighter
- · Two 1st-level fighters
- . One 1st-level wizard
- One 3rd-level cleric
- Two 1st-level clerics
- One 1st-level druid
- . One 3rd-level rogue
- . Two 1st-level rogues
- · One 1st-level bard
- · One 1st-level monk

Each community also has a chance of having something special like the single, out-of-place 15th-level sorcerer who lives just outside a thorp of 50 people, or the secret assassins' guild brimming with leveled characters hidden in a small town. These groups are generated via the power center rules on page 137 of the Dungton Master's Guide and do not count against the highest-level characters who are actually part of the community.

# RACIAL DEMOGRAPHICS

The racial mix of a community depends on whether the community is isolated (little traffic and interaction with other races and places), mixed (some traffic and interaction with other races and places), or integrated (lots of interaction with other races and places).

#### DMG TABLE 4-46: RACIAL MIX OF COMMUNITIES

Isolated	Mixed	Integrated
96% human	79% human	37% human
2% halfling	9% halfling	20% halfling
1% elf	5% elf	18% elf
1% other races	3% dwarf	10% dwarf
	2% gnome	7% gnome
	1% half-elf	5% half-elf
	196 half-ord	396 half-ore

If the area's dominant race is other than human, place that race in the top spot, put humans in the #2 rank, and push each other tace down one rank. For example, in a dwarven town, the population is 96% dwarf, 2% human, 1% halfling, and 1% other races. (All dwarven communities are isolated.) You may also change the figures slightly for various racial preferences. For example, a mixed elven village is 79% elf, 9% human, 5% halfling, 3% dwarf, 2% gnome and 2% half-elf (with no half ores). You might even switch the percentages of gnomes and dwarves in an elven town.

<sup>\*\*</sup>Cities this large can have more than one high-level NPC per class, each of whom generates lower-level characters of the same class, as described below.

# GRENADELIKE WEAPONS

A grenadelike weapon is one that "splashes" when it impacts with a solid surface, having a broad enough effect to hurt characters just by landing close to them. Grenadelike weapons include vials of acid and flasks of alchemist's fire. Attacks with grenadelike weapons are ranged touch attack rolls. If you miss your target, roll 1d6 to see how many feet away from the target the grenadelike weapon lands. Add +1 foot for every range increment of distance that you threw the weapon. Unlike a spell, a grenadelike weapon's splash is centered on a square on the bartle grid. Once you know the distance, find the right Deviation Diagram and roll 1d4, 1d8, or 1d12 (as called for) to see where the grenadelike weapon's splash is centered relative to your target.

Refer to the Player's Handbook for specifics on damage dealt and splash damage.

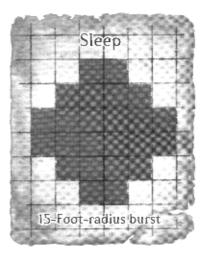
# Area Spells


These spells are not targeted on a single creature, but on a volume of space, and thus must fit into the grid in order for you to adjudicate who is affected and who is not. Realize ahead of time that you will have to make ad hoc rulings when applying areas onto the grid. Use the following as guidelines.

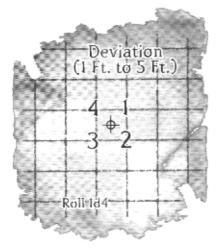
Bursts and Emanations: To employ the spell using a grid, the caster needs to designate an intersection of lines on the grid as the center of the effect. From that intersection, it's easy to measure a radius using the scale on the grid. If you were to draw a circle using the measurements on the grid, with the chosen intersection at the center, then if the majority of a grid square lies within that circle, the square is a part of the spell's area. Refer to the diagram of the sleep spell's area to see which squares are covered by the burst. The diagram of the burning hands spell's area shows a burst that covers a semicircle instead of a circle. Also see the diagram of the detect evil spell's area; this is the way an emanation spreads out from the caster.

Cones: Determining the area of a cone spell requires that the caster declare whether she's casting it straight ahead or on the diagonal. In either case, the caster must pick an intersection where the cone starts. From there, the cone expands so that it is as wide as it is long at its far end. For a cone extending straight ahead, the width increases by one square for each extra square of distance from the caster. A cone cast on the diagonal is trickier to describe on the grid because diagonal lengths and distances are harder to measure. The same general rule applies, however. The width of the cone at any point equals that point's distance from the caster. Refer to the diagram of the color spray spell's area to see which squares are within the cone.

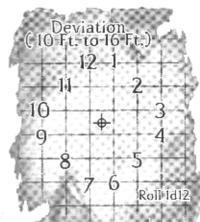
Miscellaneous: Using the rules given above, apply areas to the grid as well as you can. Remember to maintain a consistent number of affected squares in areas that differ on the diagonal.














# C 60-foot quarter circle diagonal C is the caster 60-foot quarter circle Detect-Evil 60-foot quarter circle

# DMG TABLE 3-14: DISEASES

, iti				
Disease	Infection	DC	Incubation	Damage
Blinding sickness	Ingested	16	1d3 days	1d4 Str††
Cackle fever	Inhaled	16	1 day	1d6 Wis
Demon fever	Injury	18	1 day	1d6 Con**
Devil chills†	Injury	14	1d4 days	1d4 Str
Filth fever	Injury	12	1d3 days	1d3 Dex,
				1d3 Con
Mindfire	Inhaled	12	1 day	1d4 Int
Mummy rot*	Contact	20	1 day	1d6 Con
Red ache	Injury	15	1d3 days	1d6 Str
Shakes	Contact	13	1 day	1d8 Dex
Slimy doom	Contact	14	1 day	1d4 Con**

- \*Successful saves do not allow the character to recover. Only magical healing can save the character.
- \*\*When damaged, character must succeed at another saving throw or 1 point of temporary damage is permanent drain instead.
- †The victim must makes three successful Fortitude saving throws in a row to recover from devil chills.
- ††Each time the victim takes 2 or more damage from the disease, he must make another Fortitude save or be permanently blinded.

Disease: Diseases in italics are supernatural in nature. The rest are extraordinary.

Infection: The disease's method of delivery—ingested, inhaled, via injury, or contact. Keep in mind that some injury diseases may be transmitted by as small an injury as a fleabite and that most inhaled diseases can also be ingested (and vice versa).

DC: The DC for the saving throws to prevent infection (if the character has been infected), to prevent each instance of repeated damage, and to recover from the disease.

Incubation Period: The time before damage begins.

**Damage:** The damage the character takes after incubation and each day afterward. Ability score damage is temporary unless otherwise noted.

# DMG TABLE 3-16: POISONS

		Initial	Secondary
Poison	Туре	Damage	Damage
Small centipede poison	Injury DC 11	1d2 Dex	1d2 Dex
Greenblood oil	Injury DC 13	1 Con	1d2 Con
Medium-size spider venom	Injury DC 14	1d4 Str	1d4 Str
Bloodroot	Irijury DC 12	0	1d4 Con + 1d3 Wis
Purple worm poison	Injury DC 24	1d6 Str	1d6 Str
Large scorpion venom	Injury DC 18	1d6 Str	1d6 Str
Wyvern poison	Injury DC 17	2d6 Con	2d6 Con
Blue whinnis	Injury DC 14	1 Con	Unconscious
Giant wasp poison	Injury DC 18	1d6 Dex	1d6 Dex
Shadow essence	Injury DC 17	1 Str*	2d6 Str
Black adder venom	Injury DC 12	0	1d6 Str
Deathblade	Injury DC 20	1d6 Con	2d6 Can
Malyss root paste	Contact DC 16	1 Dex	2d4 Dex
Nitharit	Contact DC 13	0	3d6 Con
Dragon bile	Contact DC 26	3d6 Str	0
Sassone leaf residue	Contact DC 16	2d12 hp	1d6 Con
Terinav root	Contact DC 16	1d6 Dex	2d6 Dex
Carrion crawler brain juice	Contact DC 13	Paralysis	0
Black lotus extract	Contact DC 20	3d6 Con	3d6 Con
Oil of taggit	Ingested DC 15	0	Unconscious
ld moss	Ingested DC 14	1d4 Int	2d6 Int
Striped toadstool	Ingested DC 11	1 Wis	2d6 Wis
			+ 1d4 Int
Arsenic	Ingested DC 13	1 Con	1d8 Con
Lich dust	Ingested DC 17	2d6 Str	1d6 Str
Dark reaver powder	Ingested DC 18	2d6 Can	1d6 Con
	_		+ 1d6 Str
Ungol dust	Inhaled DC 15	1 Cha	1d6 Cha
			+ 1 Cha*
Burnt othur fumes	Inhaled DC 18	1 Con∜	3d6 Con
Insanity mist	Inhaled DC 15	1d4 Wis	2d6 Wis
Ability score damage is	s temporary unles:	s marked w	ith an asterisk
(*), in which case the minutes.	loss is permanent.	Paralysis la	asts for 2d6

PH	TABLE	7-4:	WEA	PONS
SIMPL	E WEA	DO N	M	ELEE

IMPLE WEAPONS—MELEE Weapon	Cost	Damage	Critical	Range Increment	Weight	Type**
Unarmed Attacks		- annuage				2010 July 100 100 100
Gauntlet	2 gp	*	*		2 lb.	Bludgeoning
Strike, unarmed (Medium-size		1d3§	×2			Bludgeoning
Strike, unarmed (Small being)		1d2(	×2	-		Bludgeoning
Tiny		ACMOUNT TO BE SHALL	The same of the same of			
Dagger*	2 gp	1d4	19-20/×2	10 ft.	1 lb.	Piercing
Dagger, punching	2 gp	1d4	×3	_	2 lb.	Piercing
Gauntlet, spiked*	5 gp	1d4	×2		2 lb.	Piercing
Small	э вр				5-0-0-0-0-0	
Mace, light	5 gp	1d6	×2		6 lb.	Bludgeoning
Sickle	6 gp	1d6	×2		3 lb.	Slashing
Medium-size	9 80	100	~2		2 2 20 2	A SAN TO
Club		1d6	×2	10 ft.	3 lb.	Bludgeoning
	1 an	1d6	×3	20 ft.	3 lb.	Piercing
Halfspear <sup>a</sup>	1 gp	1d8	×2	2010	12 lb.	Bludgeoning
Mace, heavy	12 gp	1d8	×2		8 lb.	Bludgeoning and pierci
Morningstar	8 gp	TUA	ษาคมค์เรียกมา			programmy and pre-
Large		1 40 41 40	×2		4 lb.	Bludgeoning
Quarterstaff*‡		1d6/1d6		20 ft.	5 lb.	Piercing
Shortspear*	2 gp	1d8	×3	20 IL.	3 lu.	rielding
IMPLE WEAPONS—RANGED	)					
Small	25	2.46	10. 204-2	an £	£ IL	Piercing
Crossbow, light*	35 gp	1d8	19–20/×2	80 ft.	6 lb. 1 lb.	Fiercing
Bolts, crossbow (10)*	1 gp		ORUTO AT A TOTAL			Declaration of the second
Dart	5 sp	1d4	×2	20 ft.	1/2 lb.	Piercing
Sling	- 0	1d4	×2	50 ft.	0 lb.	Bludgeoning
Bullets, sling (10)	- 1 sp				5 lb.	
Medium-size					- "	
Crossbow, heavy*	50 gp	1d10	19-20/×2	120 ft.	9 lb.	Piercing
Bolts, crossbow (10)*	1 gp		_	_	1 lb.	
Javelin	1 gp	1d6	×2	30 ft.	2 lb.	Piercing
MARTIAL WEAPONS—MELEE	:					
	8 00	1d6	×2	10 ft.	4 lb.	Slashing
Axe, throwing	8 gp	1d4	×2	20 ft.	2 lb.	Bludgeoning
Hammer, light	1 gp	1d6	×3		5 lb.	Slashing
Handaxe	6 gp	1d6	×3		5 lb.	Piercing
Lance, light*	6 gp	1d4	×4		4 lb.	Piercing
Pick, light*	4 gp		The same of the sa		3 lb.	Bludgeoning
Sap	1 gp	1d6§	×2	_	3 lb.	Piercing
Sword, short	10 gp	1d6	19-20/×2	_	3 10.	Fiercing
Medium-size					To belle or	Slashing
Battleaxe	10 gp	1d8	X3		7 lb.	
Flail, light*	8 gp	1d8	×2	-	5 lb.	Bludgeoning
Lance, heavy*†	10 gp	1d8 -	×3		- 10 Jb.	Piercing
Longsword	15 gp	1d8	19-20/×2	_	4 lb.	Slashing
Pick, heavy*	8 gp	1d6	×4	_	6 lb.	Piercing
Rapier*	20 gp	1d6	18-20/×2		3 lb.	Piercing
* Scimitar	15 gp	1d6	18-20/×2		4 lb.	Slashing
-Trident*	15 gp	1d8	×2	10 ft.	5 lb.	Piercing
Warhammer	12 gp	1d8	×3		8 lb.	Bludgeoning
I neme						
Large	75	2d4	18-20/×2	_	16 lb.	Slashing
Falchion	75 gp		10.004.0	_	20 lb.	Bludgeoning
	/5 gp 15 gp	1d10	19 20/×2			
Falchion		1d10 1d10	19 20/×2 ×3		15 lb.	Slashing
Falchion Flail, heavy*	15 gp - 8 gp				20 lb.	Slashing
Falchion Flail, heavy* Glaive*† Greataxe	15 gp 8 gp 20 gp	1d10	×3			Slashing Bludgeoning
Falchion Flail, heavy* Glaive*† Greataxe Greatclub	15 gp 8 gp 20 gp 5 gp	1d10 1d12	×3 ×3		20 lb.	Slashing
Falchion Flail, heavy* Glaive*† Greataxe Greatclub Greatsword	15 gp 8 gp 20 gp 5 gp 50 gp	1d10 1d12 1d10 2d6	×3 ×3 ×2		20 lb. 10 lb.	Slashing Bludgeoning Slashing Slashing
Falchion Flail, heavy* Glaive*† Greataxe Greatclub Greatsword Guisarme*†	15 gp 8 gp 20 gp 5 gp 50 gp 9 gp	1d10 1d12 1d10 2d6 2d4	×3 ×3 ×2 19–20/×2		20 lb. 10 lb. 15 lb.	Slashing Bludgeoning Slashing
Falchion Flail, heavy* Glaive*† Greataxe Greatclub Greatsword Guisarme*† Halberd* <sup>a</sup>	15 gp 8 gp 20 gp 5 gp 50 gp 9 gp 10 gp	1d10 1d12 1d10 2d6 2d4 1d10	×3 ×3 ×2 19–20/×2 ×3		20 lb. 10 lb. 15 lb. 15 lb.	Slashing Bludgeoning Slashing Slashing
Falchion Flail, heavy* Glaive*† Greataxe Greatclub Greatsword Guisarme*†	15 gp 8 gp 20 gp 5 gp 50 gp 9 gp	1d10 1d12 1d10 2d6 2d4	×3 ×3 ×2 19–20/×2 ×3 ×3		20 lb. 10 lb. 15 lb. 15 lb. 15 lb.	Slashing Bludgeoning Slashing Slashing Piercing and slashing

# PH TABLE 7–4: WEAPONS MARTIAL WEAPONS—RANGED

Weapon	Cost	Damage	Critical	Range Increment	Weight	Type∜∜
Medium-size						
-Shortbow#	30 gp	1d6	×3	60 ft.	2 lb.	Piercing
Arrows (20)*	1 gp	10 and 10 and 10		Carlo Congressipples and Children Congression	3 lb.	
Shortbow, composite*	75 gp	1d6	×3	70 ft.	2 lb.	Piercing
Arrows (20)*	1 gp	_	_	_	3 lb.	_
Large						
Longbow*	75 gp	1d8	×3	100 ft.	3 lb.	Piercing
Arrows (20)*	1 gp			related to the second of the	3 lb.	
Longbow, composite*	100 gp	1d8	×3	110 ft.	3 lb.	Piercing
Arrows (20)*	l gp				3 lb.	

#### EXOTIC WEAPONS-MELEE

EVOLIC MEMICIAL						
Tiny						
Kama, halfling*	2 gp	1d4	×2		1 lb.	Slashing
Kukri	8 gp	1d4	18-20/x2		3 lb.	Slashing
Nunchaku, halfling*	2 gp	1d4	×2		1 lb.	Bludgeoning
Siangham, halfling*	2 gp	1d4	×2		1 lb.	Piercing
Small						
Kama*	2 gp	1d6	×2	_	2 lb.	Slashing
Nunchaku <sup>a</sup>	2 gp	1d6	×2	_	2 lb.	Bludgeoning
Siangham*	3 gp	1d6	×2	_	1 1Ь.	Piercing
Medium-size	-					
Sword, bastard*	= 35 gp	- 1d10 -	-19-20/×2	V. 100000	10 lb.	Slashing
Waraxe, dwarven*	30 gp	1d10	×3		15 lb.	Slashing
Hammer, gnome hooked*;	20 gp	_1d6/1d4	×3/×4		6 lb.	Bludgeoning and piercing
Large						
Axe, orc double*:	60 gp	1d8/1d8	×3	_	25 lb.	Slashing
Chain, spiked*†	25 gp	2d4	×2	_	15 lb.	Piercing
Flail, dire#‡	90 gp	1d8/1d8_	×2		20 lb.	Bludgeoning
Sword, two-bladed*t	- 100 gp	Td8/1d8-	= 19-20/×2		30 lb.	Slashing
Urgrosh, dwarven;*	50 gp	1d8/1d6	×3		15 lb.	Slashing and piercing

# EXOTIC WEAPONS—RANGED

Tiny						
Crossbow, hand	100 gp	1d4 = =	-19-20/×2	30 ft.	3 lb.	Piercing
Bolts (10)*	1 gp		112		1 lb,	
Shuriken#	1 gp	1	×2	10 ft.	1/10 lb.	Piercing
Small						
Whip*	1 gp	1d2§	×2	15 ft.*	2 lb	Slashing
Medium-size						
- Crossbow, repeating*	250 gp	1d8	19-20/×2	80 ft.	16 lb.	Piercing
Holts (5)*	1 gp				1 lb.	
Net*	20 gp	* *	1.0.00	10 ft.*	10 ІБ.	

<sup>\*</sup> See the description of this weapon for special rules.

# PH TABLE 7-9: SPECIAL AND SUPERIOR ITEMS

TIT TABLE 7-2. SPECIAL AN	DOFERIOR	( IIEM3			
Weapon or Armor	Cost	Special Substances and Items	Cost	Spells	Cost**
Weapon, masterwork	+300 gp*	Acid (flask)	10 gp	0-level	Caster level × 5 gp
Arrow, bolt, or bullet, silvered	1 gp	Alchemist's fire (flask)	20 gp	1st-level	Caster level × 10 gp
Arrow, bolt, or bullet, masterw	ork 7gp	Antitoxin (vial)	50 gp	2nd-level	Caster level × 20 gp
Mighty composite shortbow		Holy water (flask)	25 gp	3rd-level	Caster level × 30 gp
(+1 Str mod)	150 gp	Smokestick	20 gp	4th-level	Caster level × 40 gp
(+2 Str mod)	225 gp	Sunrod	2 gp	5th-level	Caster level × 50 gp
Mighty composite longbow		Tanglefoot bag	50 gp	6th-level	Caster level × 60 gp
(+1 Str mod)	200 gp	Thunderstone	30 gp	7th-level	Caster level × 70 gp
(+2 Str mod)	300 gp	Tindertwig	1 gp	8th-level	Caster level × 80 gp
(+3 5tr mod)	400 gp			9th-level	Caster level × 90 gp
(+4 Str mod)	500 gp	Miscellaneous	Cost		
Dagger, silvered	10 gp	Tool, masterwork	+50 gp*		
Armor or shield, masterwork	+150 gp*				

<sup>\*\*\*</sup> When two types are given, the weapon is both types.

<sup>†</sup> Reach weapon.

<sup>‡</sup> Double weapon.

<sup>&</sup>lt;sup>a</sup> If you use a ready action to set this weapon against a charge, you deal double damage if you score a hit against a charging character.

<sup>1</sup> The weapon deals subdual damage rather than normal damage.

